

Market Movement from 19th Apr 2021 to 24th Apr 2021

- This week US future was dominated by bulls. NY July is now front month as well as last future for old crop. NY July gained 377 points during this week. Cotton was perhaps most supported this week by the continuing rally in grains. Demand for corn, soybeans, wheat, and sorghum from China has support grain markets. Weak USD and still unclear drought condition in Texas gave bulls opportunity to pull market up.
- Net new US export sales for the week ending April 15 were just 1,03,100 bales of Upland and 6,700 bales of Pima. It was somewhat lower than expectation but shipment of 3,48,000 bales was enough to meet export target. US total export commitment till now crossed USDA's new target at 15.75 million bales out of that 11 million bales already shipped.
- Indian physical market remained steady to lower and did not follow NY futures due to pandemic effect. With very small arrivals, supply force is slow but demand destruction in domestic market has kept rate softer.
- Indian mills have enough stock so in new circumstances stay away from new buying and use inventory.
- CCI was not able to sale bulk quantity during this week.
- Weaker Indian rupee and firm NY make Indian cotton again attractive. Basis of Indian cotton are now -1100 points. On this attractive level Indian export can resume again.
- Indian rupee stayed closed to 75 per USD.
- Gujcot spot rate stayed in tight range of 45,500 to 45,900.
- Due to less arrival and uptrend in oilseeds cottonseed rates remain firm near 750 770 per 20 kg.



Global

US Weekly Export Sales

- Net UPLAND sales of 1,03,100 RB for 2020-2021 were down 16 percent from the previous week 44 percent from the prior average. Increases primarily for China (38,600 RB), Vietnam (22,600 RB, including 2,200 RB switched from Hong Kong, 300 RB switched from China, and decreases of 5,400 RB), Turkey (18,600 RB), Indonesia (9,500 RB, including decreases of 100 RB), and Pakistan (7,500 RB, including 3,700 RB switched from Turkey, 800 RB switched from India, and decreases of 200 RB), were offset by reductions for Hong Kong (2,200 RB) and Thailand (1,800 RB).
- For 2021-2022, net UPLAND sales of 42,800 RB were primarily for China (15,400 RB), South Korea (13,200 RB), Vietnam (5,300 RB), Turkey (4,400 RB), and Peru (4,000 RB).
- UPLAND Exports of 3,29,000 RB were up 5 percent from the previous week, but down 1 percent from the prior 4-week average. Exports
 - were primarily to Vietnam (85,800 RB), China (64,600 RB), Pakistan (43,200 RB), Turkey (36,300 RB), and Mexico (25,000 RB).
- Net sales of PIMA totaling 6,700 RB were up noticeably from the previous week and up 22 percent from the prior 4-week average. Increases were reported for India (3,800 RB, including decreases of 300 RB), Peru (2,300 RB), Bahrain (400 RB), and Japan (200 RB).
- PIMA Exports of 19,600 RB were up 19 percent from the previous week and 27 percent from the prior 4-week average. The destinations were primarily to India (4,600 RB), Vietnam (3,700 RB), China (3,500 RB), Peru (3,400 RB), and Bangladesh (1,300 RB).

US Export Sales	15-Apr-2021			
Marketing Year 2020-21				
Upland Gross Sales	1,11,300			
Cancellation	8,200			
Net Upland Sales	1,03,100			
PIMA Gross Sales	7,000			
Cancellation	300			
Net PIMA Sales	6,700			
Total Gross Sales	1,18,300			
Total Cancellation	8,500			
Total Net Sales	1,09,800			
Shipme	nts			
UPLAND	3,29,000			
PIMA	19,600			
Total Shipment	3,48,600			
Marketing Ye	ar 2021-22			
Net Upland Sales	42,800			
Net PIMA Sales	0			
Total Net Sales	42,800			
All Figures in US	Running Bale			

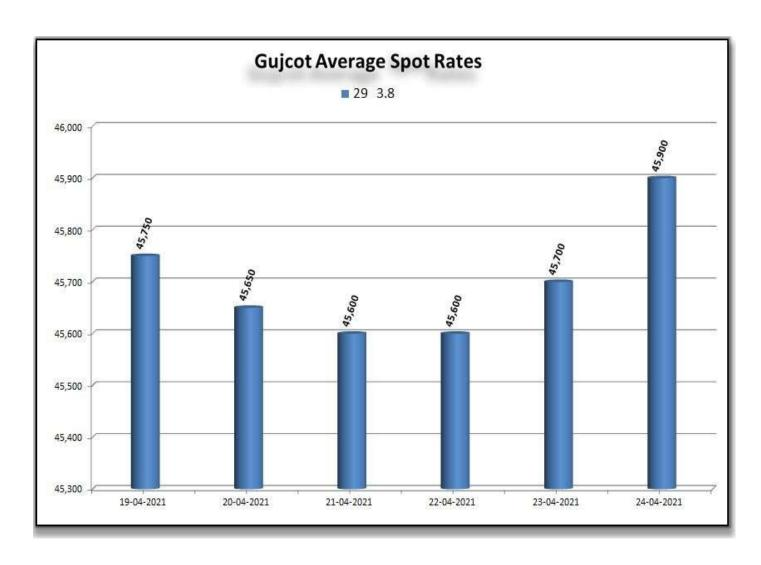


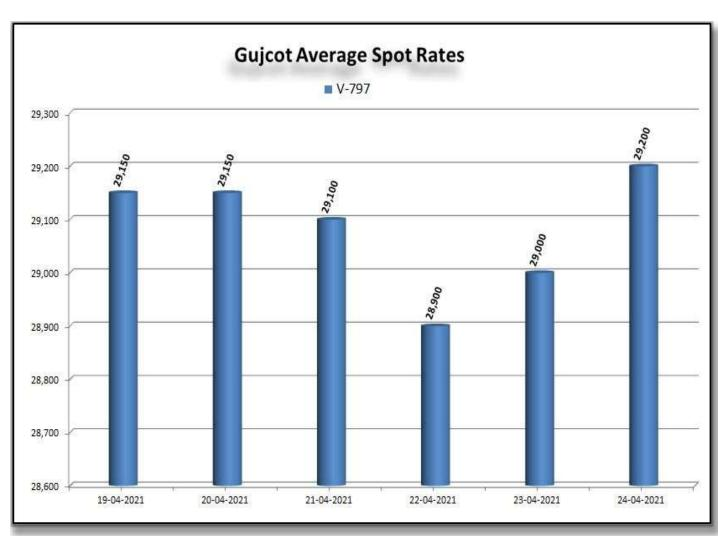
Gujarat Spot Rate Weekly Changes							
.,	Variety Staple Mic. 17-04-2021		47.04.0004	24.04.2004	Change	Change (in Per.)	
Variety		17-04-2021	24-04-2021	w/w	w/w		
Shankar 6	29 mm	3.8	45,850	45,900	50	0.11%	
V-797 13 % Trash		29,650	29,200	-450	-1.54%		
MCX Spot Rate		22,100	21,900	-200	-0.91%		
USD-INR Exchar	nge		74.35	75.01	0.66	0.88%	

Average Rate of Last week						
Variety		Mic.	Price	Range		
	Staple Length		Low	High	Average Of 6 Days	
Shankar 6	29	3.8	45,600	45,900	45,700	
Shankar 6	28.5	3.7	No Quote	No Quote	No Quote	
Shankar 6	28	3.6	No Quote	No Quote	No Quote	
Shankar 6	27	3.2	No Quote	No Quote	No Quote	
Shankar 6	26	3.0	No Quote	No Quote	No Quote	
V-797 13% Trash		28,900	29,200	29,083		
MCX Spot Rate			21,840	21,900	21,870	
USD Exchange Rate			74.87	75.01	74.93	

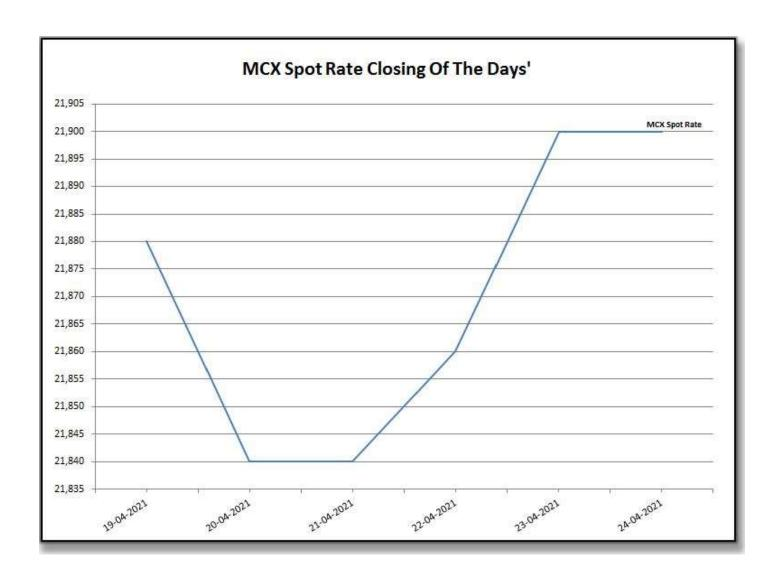
Rate of Last Week						
Date	29 3.8	V-797	MCX Spot Rate	USD-INR Exchange		
19-04-2021	45,750	29,150	21,880	74.87		
20-04-2021	45,650	29,150	21,840	74.87		
21-04-2021	45,600	29,100	21,840	74.87		
22-04-2021	45,600	28,900	21,860	74.95		
23-04-2021	45,700	29,000	21,900	75.01		
24-04-2021	45,900	29,200	21,900	75.01		

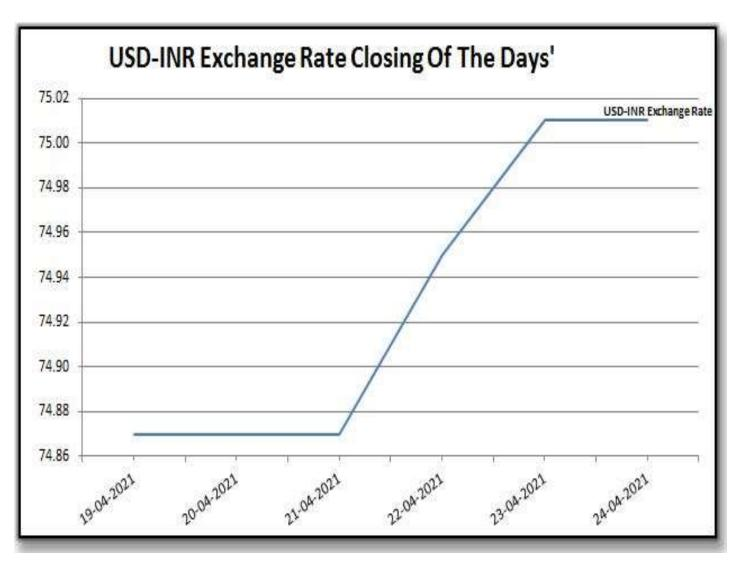






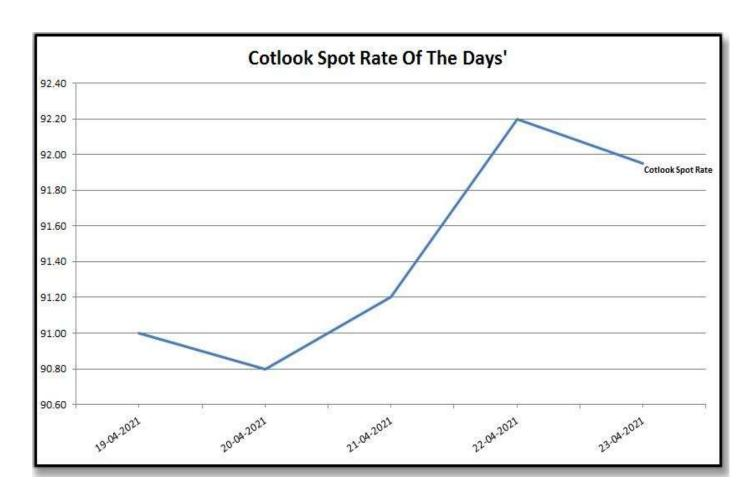


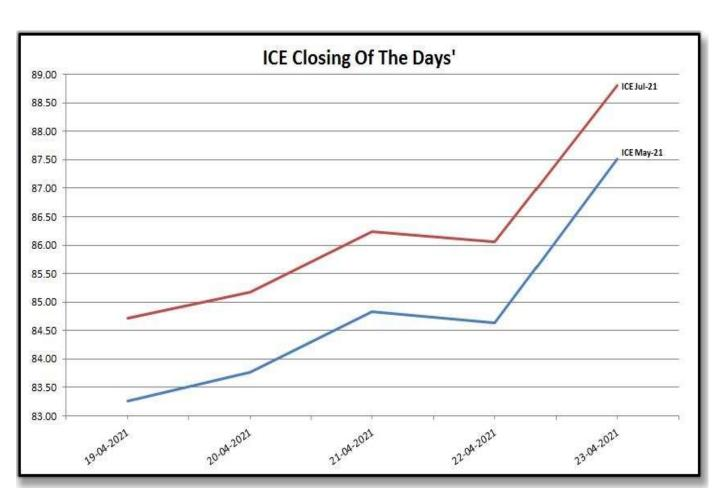






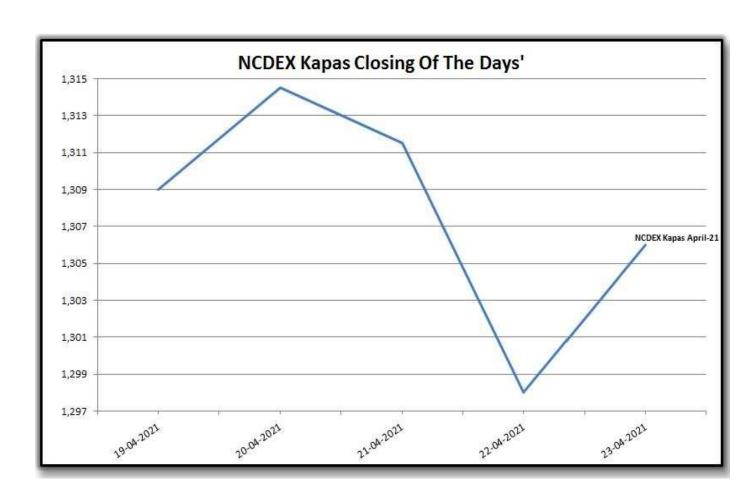
Foreign Indices						
Date	Cotlook	ICE				
	Spot Rate	May-21	Jul-21			
19-04-2021	91.00	83.26	84.71			
20-04-2021	90.80	83.77	85.17			
21-04-2021	91.20	84.83	86.23			
22-04-2021	92.20	84.64	86.05			
23-04-2021	91.95	87.51	88.80			

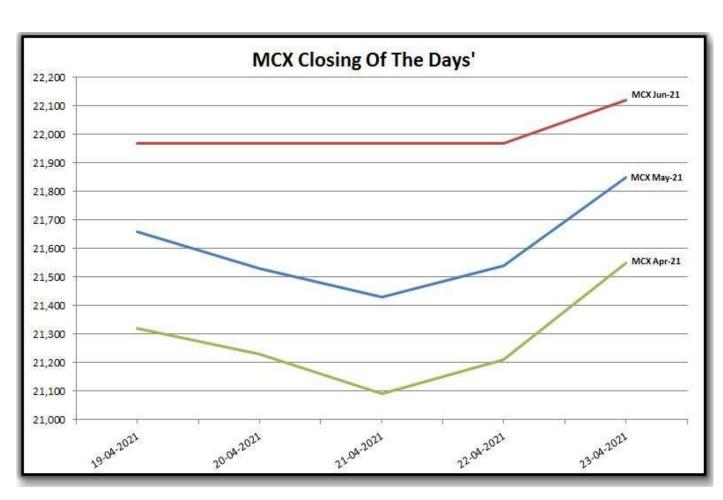






Indian Indices						
	МСХ					
Date	April	Apr-21	May-21	Jun-21		
19-04-2021	1309.00	21,320	21,660	21,970		
20-04-2021	1314.50	21,230	21,530	21,970		
21-04-2021	1311.50	21,090	21,430	21,970		
22-04-2021	1298.00	21,210	21,540	21,970		
23-04-2021	1306.00	21,550	21,850	22,120		

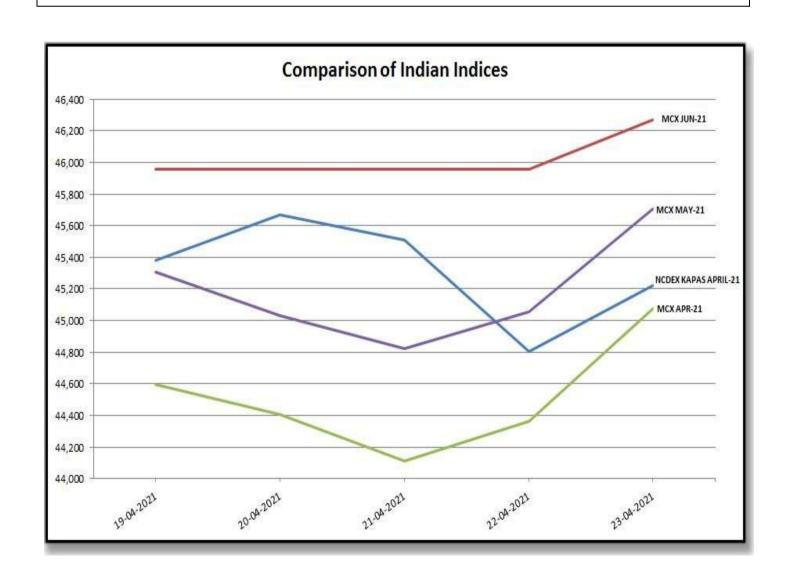






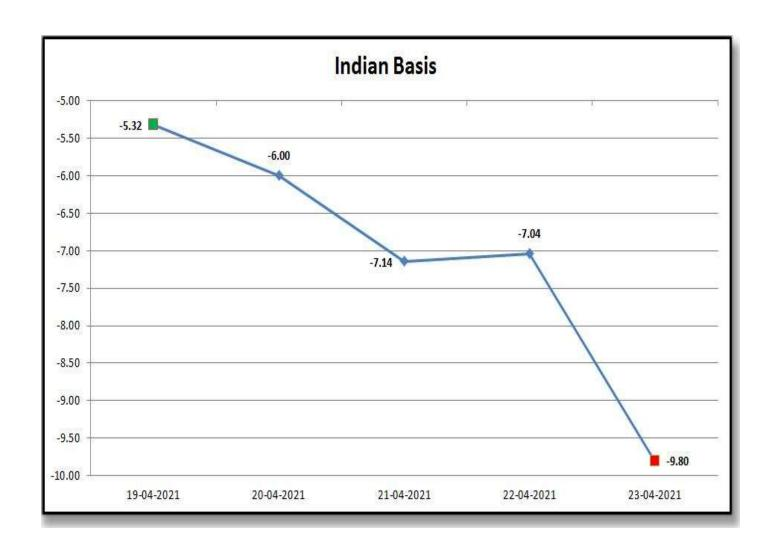
Indian Indices in Candy Rate						
NCDEX Kapas MCX						
Date	April	Apr-21	May-21	Jun-21		
19-04-2021	45,378	44,595	45,306	45,955		
20-04-2021	45,666	44,407	45,034	45,955		
21-04-2021	45,509	44,114	44,825	45,955		
22-04-2021	44,803	44,365	45,055	45,955		
23-04-2021	45,221	45,076	45,704	46,268		

Remark :- For NCDEX Kapas we have taken seed rate 750/20 Kg to convert in Candy.





Indian Basis						
DATE 29 MM USD-INR CENTS/LB ICE MAY						
19-04-2021	45,750	74.87	77.94	83.26	-5.32	
20-04-2021	45,650	74.87	77.77	83.77	-6.00	
21-04-2021	45,600	74.87	77.69	84.83	-7.14	
22-04-2021	45,600	74.95	77.60	84.64	-7.04	
23-04-2021	45,700	75.01	77.71	87.51	-9.80	





GUJCOT TRADE ASSOCIATION 24-Apr-2021

WEEKLY REPORT

IN THE WEEK AHEAD

- Friday at 2:30 p.m. Central Commitments of Traders
- Monday at 3:00 p.m. Central Crop Progress and Condition
- Thursday at 7:30 a.m. Central Export Sales Report
- Thursday at 2:30 p.m. Central Cotton-On-Call

One stop solution for all cotton related reports and information.

Visit https://www.gujcot.com. It's updated every day in real time.

You can view

- Gujarat Daily Spot Rate at 5:30 pm and Historical Data
- Gujarat Latest Pressing Report and Historical Data
- Daily Weather Report
- Cotton Advisory Board Balance sheet and Area, Production, Yield reports from cotton season 1991-1992 to 2017-2018 estimate available from Menu->Reports
- All Historical Gujcot Weekly Reports Menu->Reports
- All India Cotton Sowing data
- Gujarat Cotton Sowing District wise Report
- US Export Sales Report
- US Crop Progress Report
- China Cotton Auction Update
- International Cotton Indices and Spot Rates.
- USDA WASDE Report
- ICE Cotton On Call Report
- And All other National & International reports and upcoming events

Report Sponsors:

Click on Sponsor's Logo to visit Sponsor's Website









Axita Cotton Limited

Report prepared by

Kalpesh Patel

Manager

Gujcot Trade Association